



MANUAL FOR USE OF VIRTUAL CONSULATE VISA PROCESS

USER REGISTRATION

It is necessary to create a user in the system of the Virtual Consulate, you must enter www.consuladovirtual.qob.ec where you will find the following page

If you are a REGISTERED USER, please Sign-In HERE

REGISTERED USER	S		
Forgot password?			
LOG-IN			

If you are a NEW USER, Please register HERE

Ecuadorian Other Nationality



To register you must click on the button "Other Nationality"





Once you enter the system the following screen will appear where you must complete the personal information of the person registering as a user:

Names Surnames Nationality



Type of Identification: Always select Passport



Identification Number

Marital Status it may be in the following order:

- Widowed
- Free Union
- Single
- Divorced
- Married

E-mail address

Rewrite E-mail address





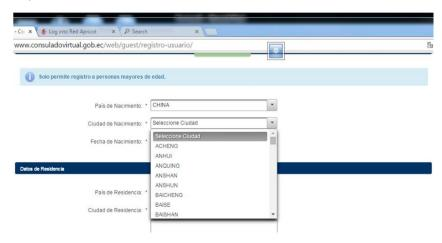


The birth information of the user will be incorporated

Country of Birth




City of Birth



Date of Birth







The residence information of the user will be included

Country of Residence



City of Residence



Home address Telephone Contact 1

Telephone Contact 2



Security Questions

Security questions and letters and alphabet codes are included:

What is the maternal surname of your mother? What is the name of your maternal grandfather? What is the maternal surname of your father?









We must be sure that a person is registered

	QQ1CU2	Change Image
Enter the text that numbers and capit		
		Register



Once you are registered, you will receive an email with you username and password







The user will go to www.consuladovirtual.gob.ec and will put in the first box the username and in the second box the password, then click the Button "Log-In".



Once you are log into the system, click on "Consular Procedures"



In the next screen click on "HERE apply for your Consular Procedures"







Now, you are going to proceed to choose the Consulate where you will request the visa, for which you will need to choose:

Country



Consulate:

- Consulate in Beijing
- Consulate in Shanghai
- Consulate in Canton



Choose the type of service you are requesting, in this case the last option from the list are Visas



In the question "Are you a handicapped person", always choose NO because this question is for Ecuadorian citizens only.

Then, choose the option "Solicitud de Visas".







All the information of the person registered in the system as a user will appear in order to apply for a visa for him or her and other applicants

Required Service

You must choose the type of service you are requesting about the visa:

- Transfer
- Application
- Cancellation

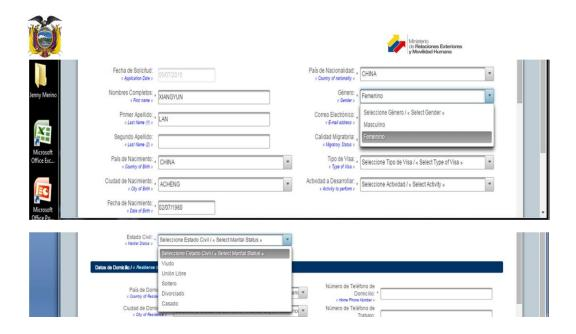
If this is the first time you are applying for a visa or your visa has already expired you must choose "Application"



Then, the information of the person applying for a visa must be filled:

Application Date (the user should not make any changes)				
Names				
First Surname				
Second Surname (if you do not leave				
it blank)				
Country of Birth				
City of Birth				
Date of Birth (day/month/year)				
Marital Status, it can ber:				
 Widowed 				
 Free Union 				
 Single 				
 Divorced 				
 Married 				

Country of Nationality		
Gender, it can be:		
Male		
Female		
E-mail address		
Migratory Status. Always choose "No		
Inmigrante"		
Type of Visa		
Activity to perform		



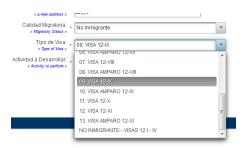
To select the type of visa, the following should be taken into account:

01. Visa 12V	Student
02. Dependent Visa 12 V	For dependents of a person who already has a visa 12-V (Student)
03. Visa 12VI	Work
04. Dependent Visa 12 VI	For dependents of a person who already has a visa 12-VI (Work)
05. Visa 12VII	Religious, Missionaries and Volunteers
06. Dependent Visa 12 VII	For dependents of a person who already has a visa 12-VII (Religious, Missionaries and Volunteers)
07. Visa 12 VIII	Cultural Exchange
08. Dependent Visa 12 VIII	For dependents of a person who already has a visa 12-VIII. (Cultural Exchange)
09. Visa 12 IX	Tourism, Commerce Acts
10. Dependent Visa 12 IX	For dependents of a person who already has a visa 12-IX (Tourism, Commerce Acts)
11. Visa 12 X	Tourism 90 days
12. Visa 12-XI	Mercosur / Ecuador-Venezuela
NO MIGRANTE – VISAS 12 I - IV	DO NOT APPLY






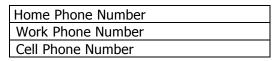




Residence Information

The residence information of the applicant must be filled:








In the home address tab the system only accepts the following special characters of the Latin alphabet: coma (,), hyphen (-) and period (.) The system does not accept parentheses)(

Passport Information

The Passport information of the applicant must be filled:

Passport Number
Date of Issue: Day/month/year
Expiration Date: Day/month/year



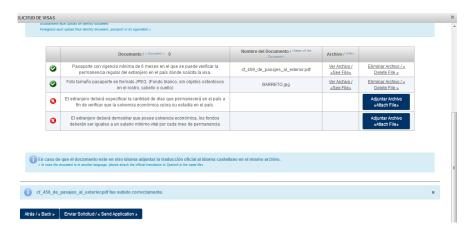
Next







Finally, you must attach the requirements for the visa, for which you must press the button "Attach file". These annexes must be saved with names in Latin alphabet and in PDF format.



Finally, press the button "Send Application"





The requirements to be attached depending on the type of visa are:

Visa 12-VSTUDENT

Visa Application Form

Passport with a minimum validity of 6 months

Enrollment or admission certificate in a recognized education institution of Ecuador Economic Solvency

Written request from the legal representative for applicants under age 18

VISA 12-VI WORK

Visa Application Form

Passport with a minimum validity of 6 months

Written request, signed by the legal representative of the company, institution or sponsor organization addressed to the Ministry of Foreign Affairs and Human Mobility.

RUC (Taxpayer Registration) Certificate of the Sponsor

Appointment of the President, General Manager or Attorney-in-fact duly registered in the Commercial Registry

Certificate of the company indicating does not hold any debts to the IESS (Ecuadorian Institute for Social Security).

Employment Contract

Document which holds his/her enrollment to IESS (Ecuadorian Institute for Social Security)

VISA 12-VII RELIGIOUS, MISSIONARIES AND VOLUNTEERS

Visa Application Form

Passport with a minimum validity of 6 months

Written request, signed by the legal representative of the company, institution or sponsor organization addressed to the Ministry of Foreign Affairs and Human Mobility

Commitment of the beneficiary to provide services for free

Appointment of the legal representative duly registered before the competent authority Agreement, decree or official registry in which the Ecuadorian government grants the operating license to the organization

12-VIII CULTURAL EXCHANGE

Visa Application Form

Passport with a minimum validity of 6 months

Written request, signed by the legal representative of the company, institution or sponsor organization addressed to the Ministry of Foreign Affairs and Human Mobility Inter-cultural exchange Agreement

Commitment of the beneficiary to provide services for free

Description of the project of the entity and detailed description of the activities the beneficiary will perform in Ecuador

Appointment of the legal representative duly registered before the competent authority Agreement, decree or official registry in which the Ecuadorian government grants the operating license to the organization

Commitment of the organization to cover the applicant living expenses, housing, feeding and other expenses caused by the applicant's voluntary departure from the country before the expiration date of his/her mission, or those derived from an order of deportation issued by the competent national authority

VISA 12-IX COMMERCE ACTS / TOURISM

Visa Application Form

Passport with a minimum validity of 6 months

Economic solvency through bank account statements, bank certificates or credit card statements who applies for the visa





VISA 12-X TOURISM

Economic solvency through bank account statements, bank certificates or credit card statements who applies for the visa